

RESERVE STUDIES | INSURANCE APPRAISALS | WIND MITIGATION



Prepared Exclusively for Eastwood Shores Condominium No. 4 Association, Inc.

As of 9/7/2023 | FPAT File# MIT2218498



Felten Property Assessment Team

866.568.7853 | www.fpat.com

RECAPITULATION OF MITIGATION FEATURES For 1863 Bough Ave, Units A-D

1. Building Code: Unknown or does not meet the requirements of Answer A or B

Comments: The year of construction was verified as 1980 per Pinellas County

Property Appraiser.

2. Roof Covering: FBC Equivalent

Comments: The roof covering was replaced in 2007. The roof permit was confirmed

and the permit number is PER-H-CB07-16576. This roof was verified as meeting the building code requirements outlined on the mitigation

affidavit.

3. Roof Deck Attachment: Level C

Comments: Inspection verified 1/2" plywood roof deck attached with 8d nails at a

minimum 6" on the edge & 6" in the field.

4. Roof to Wall Toe Nails

Attachment:

Comments: Inspection verified embedded straps fastened with less than three nails.

5. Roof Geometry: Hip Roof

Comments: Inspection verified a hip roof shape.

6. SWR: Yes

Comments: SWR was verified at time of inspection. The Secondary Water Resistance

verified is a self-adhering peel and stick.

7. Opening Protection: None or Some Glazed Openings

Comments: No opening protection verified at the time of inspection.

Address Verification



Exterior Elevation



Exterior Elevation



Exterior Elevation







Exterior Elevation





Record PER-H-CB07-16576: Building Combo Permit Record Status: Finaled Record Info -Payments * Work Location 1863 BOUGH AVE * Clearwater FL 33760 Record Details Replacing a water heater, AC unit or water softener? Virtual inspections are now available for these permit types. Learn more. Virtual inspections will be available for more permit types soon. icensed Professional:

THOMAS MILLARD OWEN
OWEN THOMAS MILLARD OWEN
OWEN THOMAS MILLARD INC.
ALBRIGHT ROCENIO & CONTRACTING, INC.
CLUY, FL. 3370.
Phone 7275412949
BUIL DIWS COC1327605 Licensed Professional: View Additional Licensed Professionals>> ✓More Details

☐ Additional Information Job Value(\$); \$7,350.00 ☐ Application Information Permit Information
Residential or Commercial Construction: COMMERCIAL Permit Type: Roofing Commercial Shingle Roofing Sub Type: Permit Expires: 06/14/2008 Value of Construction: 7350.00 Block:000 Lot:0001 Subdivision:24206 LAND USE: RLM SITUS: 1855 BOUGH AVE ZONING: RPD-10

Roof Permit Information





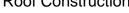


Roof Construction









Roof Construction







Roof Construction







Uniform Mitigation Verification Inspection Form

Maintain a copy of this form and any documentation provided with the insurance policy

	· · · · · · · · · · · · · · · · · · ·	1 7		
Inspection Date: 9/7/2023				
Owner Information				
Owner Name: Eastwood Shores Condomi	Contact Person: Beverly Neubecker			
Address: 1863 Bough Ave, Units A-D	Home Phone:			
City: Clearwater	Zip: 33760	Work Phone: (727) 726-8000		
County: Pinellas		Cell Phone:		
Insurance Company:	Policy #:			
Year of Home: 1980	# of Stories: 2	Email: bneubecker@ameritechmail.com		

NOTE: Any documentation used in validating the compliance or existence of each construction or mitigation attribute must accompany this form. At least one photograph must accompany this form to validate each attribute marked in questions 3 though 7. The insurer may ask additional questions regarding the mitigated feature(s) verified on this form.

1.	Building Code : Was the structure built in compliance with the Florida Building Code (FBC 2001 or later) OR for homes located in
	the HVHZ (Miami-Dade or Broward counties), South Florida Building Code (SFBC-94)?
	A. Built in compliance with the FBC: Year Built . For homes built in 2002/2003 provide a permit application with a date after
	3/1/2002: Building Permit Application Date (MM/DD/YYYY)
	B. For the HVHZ Only: Built in compliance with the SFBC-94: Year Built For homes built in 1994, 1995, and 1996
	provide a permit application with a date after 9/1/1994: Building Permit Application Date (MM/DD/YYYY)//
X	C. Unknown or does not meet the requirements of Answer "A" or "B"

2. **Roof Covering:** Select all roof covering types in use. Provide the permit application date OR FBC/MDC Product Approval number OR Year of Original Installation/Replacement OR indicate that no information was available to verify compliance for each roof covering identified.

2.1 Roof Covering Type:	Permit Application Date	FBC or MDC Product Approval #	Year of Original Installation or Replacement	No Information Provided for Compliance
[X] 1. Asphalt/Fiberglass Shingle	11/28/2007		2007	[]
[] 2. Concrete/Clay Tile				[]
[] 3. Metal				[]
[] 4. Built Up				[]
[] 5. Membrane				[]
[] 6. Other				[]

- [X] A. All roof coverings listed above meet the FBC with a FBC or Miami-Dade Product Approval listing current at time of installation OR have a roofing permit application date on or after 3/1/02 OR the roof is original and built in 2004 or later.
- [] B. All roof coverings have a Miami-Dade Product Approval listing current at time of installation OR (for the HVHZ only) a roofing permit application after 9/1/1994 and before 3/1/2002 OR the roof is original and built in 1997 or later.
- [] C. One or more roof coverings do not meet the requirements of Answer "A" or "B".
- [] D. No roof coverings meet the requirements of Answer "A" or "B".
- 3. **Roof Deck Attachment**: What is the weakest form of roof deck attachment?
- [] A. Plywood/Oriented strand board (OSB) roof sheathing attached to the roof truss/rafter (spaced a maximum of 24" inches o.c.) by staples or 6d nails spaced at 6" along the edge and 12" in the field. -OR- Batten decking supporting wood shakes or wood shingles. -OR- Any system of screws, nails, adhesives, other deck fastening system or truss/rafter spacing that has an equivalent mean uplift less than that required for Options B or C below.
- [] B. Plywood/OSB roof sheathing with a minimum thickness of 7/16"inch attached to the roof truss/rafter (spaced a maximum of 24"inches o.c.) by 8d common nails spaced a maximum of 12" inches in the field.-OR- Any system of screws, nails, adhesives, other deck fastening system or truss/rafter spacing that is shown to have an equivalent or greater resistance than 8d nails spaced a maximum of 12 inches in the field or has a mean uplift resistance of at least 103 psf.
- [X] C. Plywood/OSB roof sheathing with a minimum thickness of 7/16"inch attached to the roof truss/rafter (spaced a maximum of 24"inches o.c.) by 8d common nails spaced a maximum of 6" inches in the field. -OR- Dimensional lumber/Tongue & Groove decking with a minimum of 2 nails per board (or 1 nail per board if each board is equal to or less than 6 inches in width). -OR- Any system of screws, nails, adhesives, other deck fastening system or truss/rafter spacing that is shown to have an equivalent

Inspectors Initials Property Address 1863 Bough Ave, Units A-D, Clearwater

^{*}This verification form is valid for up to five (5) years provided no material changes have been made to the structure or inaccuracies found on the form.

n	182 psf.	esistance than 8d common nails spaced a maximum of 6 inches in the field or has a mean uplift resistance of at least
	E. Other:	oncrete Roof Deck.
	F. Unknown or u	nidentified.
	G. No attic acces	
	5 feet of the insid	tachment: What is the <u>WEAKEST</u> roof to wall connection? (Do not include attachment of hip/valley jacks within le or outside corner of the roof in determination of WEAKEST type)
ĮΛ		Truss/rafter anchored to top plate of wall using nails driven at an angle through the truss/rafter and attached to the plate of the wall, or
		Metal connectors that do not meet the minimal conditions or requirements of B, C, or D
	Minimal conditi	ons to qualify for categories B, C, or D. All visible metal connectors are:
		Secured to truss/rafter with a minimum of three (3) nails, and
п		Attached to the wall top plate of the wall framing, or embedded in the bond beam, with less than a ½" gap from the blocking or truss/rafter and blocked no more than 1.5" of the truss/rafter, and free of visible severe corrosion.
IJ	B. Clips	Metal connectors that do not wrap over the top of the truss/rafter, or
		Metal connectors with a minimum of 1 strap that wraps over the top of the truss/rafter and does not meet the nail sition requirements of C or D, but is secured with a minimum of 3 nails.
[]	C. Single Wraps	
		Metal connectors consisting of a single strap that wraps over the top of the truss/rafter and is secured with a minimum of 2 nails on the front side and a minimum of 1 nail on the opposing side.
П	D. Double Wrap	
	be mi	Metal Connectors consisting of 2 separate straps that are attached to the wall frame, or embedded in the bond am, on either side of the truss/rafter where each strap wraps over the top of the truss/rafter and is secured with a nimum of 2 nails on the front side, and a minimum of 1 nail on the opposing side, or Metal connectors consisting of a single strap that wraps over the top of the truss/rafter, is secured to the wall on the sides, and is secured to the top plate with a minimum of three nails on each side.
		chor bolts structurally connected or reinforced concrete roof.
	F. Other: G. Unknown or u	nidentified
	H. No attic acces	
5.		What is the roof shape? (Do not consider roofs of porches or carports that are attached only to the fascia or wall of e over unenclosed space in the determination of roof perimeter or roof area for roof geometry classification).
[X	A. Hip Roof	Hip roof with no other roof shapes greater than 10% of the total roof system perimeter.
[]	B. Flat Roof	Total length of non-hip features: ; Total roof system perimeter: Roof on a building with 5 or more units where at least 90% of the main roof area has a roof slope of less than 2:12. Roof area with slope less than 2:12: sq ft; Total roof area: sq ft
[]	C. Other Roof	Any roof that does not qualify as either (A) or (B) above.
		er Resistance (SWR): (standard underlayments or hot-mopped felts do not qualify as an SWR)
[X	sheathing o	called Sealed Roof Deck) Self-adhering polymer modified-bitumen roofing underlayment applied directly to the r foam adhesive SWR barrier (not foamed-on insulation) applied as a supplemental means to protect the dwelling intrusion in the event of roof covering loss.
[]	B. No SWR.	
	C. Unknown or u	indetermined.

Inspectors Initials Property Address 1863 Bough Ave, Units A-D, Clearwater

7. **Opening Protection:** What is the **weakest** form of wind borne debris protection installed on the structure? **First**, use the table to determine the weakest form of protection for each category of opening. **Second**, (a) check one answer below (A, B, C, N, or X) based upon the lowest protection level for ALL Glazed openings **and** (b) check the protection level for all Non-Glazed openings (.1, .2, or .3) as applicable.

Opening Protection Level Chart Place an "X" in each row to identify all forms of protection in use for each opening type. Check only one answer below (A thru X), based on the weakest form of protection (lowest row) for any of the Glazed openings and indicate the weakest form of protection (lowest row) for Non-Glazed openings.		Glazed Openings				Non-Glazed Openings	
		Windows or Entry Doors	Garage Doors	Skylights	Glass Block	Entry Doors	Garage Doors
N/A	Not Applicable- there are no openings of this type on the structure		Х	X	Х		
Α	Verified cyclic pressure & large missile (9-lb for windows doors/4.5 lb for skylights)						
В	Verified cyclic pressure & large missile (4-8 lb for windows doors/2 lb for skylights)						
С	Verified plywood/OSB meeting Table 1609.1.2 of the FBC 2007						
D	Verified Non-Glazed Entry or Garage doors indicating compliance with ASTM E 330, ANSI/DASMA 108, or PA/TAS 202 for wind pressure resistance						
N	Opening Protection products that appear to be A or B but are not verified						
IV	Other protective coverings that cannot be identified as A, B, or C						
Х	No Windborne Debris Protection	Χ				Χ	Х

- [] <u>A. Exterior Openings Cyclic Pressure and 9-lb Large Missile (4.5 lb for skylights only)</u> All Glazed openings are protected at a minimum, with impact resistant coverings or products listed as wind borne debris protection devices in the product approval system of the State of Florida or Miami-Dade County and meet the requirements of one of the following for "Cyclic Pressure and Large Missile Impact" (Level A in the table above).
 - Miami-Dade County PA 201, 202, and 203
 - Florida Building Code Testing Application Standard (TAS) 201, 202, and 203
 - American Society for Testing and Materials (ASTM) E 1886 and ASTM E 1996
 - Southern Standards Technical Document (SSTD) 12
 - For Skylights Only: ASTM E 1886 and ASTM E 1996
 - For Garage Doors Only: ANSI/DASMA 115
 - [] A.1 All Non-Glazed openings classified as A in the table above, or no Non-Glazed openings exist
 - ☐ A.2 One or More Non-Glazed openings classified as Level D in the table above, and no Non-Glazed openings classified as Level B, C, N, or X in the table above
 - [] A.3 One or More Non-Glazed Openings is classified as Level B, C, N, or X in the table above
- [] <u>B. Exterior Opening Protection- Cyclic Pressure and 4 to 8-lb Large Missile (2-4.5 lb for skylights only)</u> All Glazed openings are protected, at a minimum, with impact resistant coverings or products listed as windborne debris protection devices in the product approval system of the State of Florida or Miami-Dade County and meet the requirements of one of the following for "Cyclic Pressure and Large Missile Impact" (Level B in the table above):
 - ASTM E 1886 and ASTM E 1996 (Large Missile 4.5 lb.)
 - SSTD 12 (Large Missile 4 lb. to 8 lb.)
 - For Skylights Only: ASTM E 1886 and ASTM E 1996 (Large Missile 2 to 4.5 lb.)
 - □ B.1 All Non-Glazed openings classified as A or B in the table above, or no Non-Glazed openings exist
 □ B.2 One or More Non-Glazed openings classified as Level D in the table above, and no Non-Glazed openings classified as Level C, N, or X in the table above
 □ B.3 One or More Non-Glazed openings is classified as Level C, N, or X in the table above
- [] <u>C. Exterior Opening Protection- Wood Structural Panels meeting FBC 2007</u> All Glazed openings are covered with plywood/OSB meeting the requirements of Table 1609.1.2 of the FBC 2007 (Level C in the table above).
 - ☐ C.1 All Non-Glazed openings classified as A, B, or C in the table above, or no Non-Glazed openings exist
 - ☐ C.2 One or More Non-Glazed openings classified as Level D in the table above, and no Non-Glazed openings classified as Level N or X in the table above
 - ☐ C.3 One or More Non-Glazed openings is classified as Level N or X in the table above

Inspectors Initials Property Address 1863 Bough Ave, Units A-D, Clearwater

^{*}This verification form is valid for up to five (5) years provided no material changes have been made to the structure or inaccuracies found on the form.

FPAT File #MIT2218498

[] N. Exterior Opening Protection (unverified shutter syst protective coverings not meeting the requirements of "B" with no documentation of compliance (Level N i	Answer "A", "B", or C" or			
□ N.1 All Non-Glazed openings classified as Level A, B, C, or	N in the table above, or no No	on-Glazed openings exist		
☐ N.2 One or More Non-Glazed openings classified as Level E table above	in the table above, and no No	on-Glazed openings classified as Level X in the		
☐ N.3 One or More Non-Glazed openings is classified as Level	X in the table above			
[X] X. None or Some Glazed Openings One or more Glazed	openings classified and Lev	el X in the table above.		
MITIGATION INSPECTIONS MUST B	E CERTIFIED RY A OUA)	LIFIED INSPECTOR		
Section 627.711(2), Florida Statutes, provi				
Qualified Inspector Name: John Felten	License Type: CBC	License or Certificate #: CBC1255984		
Inspection Company: Felten Property Assessment Team		Phone: 866-568-7853		
Qualified Inspector – I hold an active license as a:	(check one)			
☐ Home inspector licensed under Section 468.8314, Florida Statutes training approved by the Construction Industry Licensing Board a	•	•		
 □ Building code inspector certified under Section 468.607, Florida S □ General, building or residential contractor licensed under Section 				
$\hfill \Box$ Professional engineer licensed under Section 471.015, Florida Sta	Professional engineer licensed under Section 471.015, Florida Statutes.			
☐ Professional architect licensed under Section 481.213, Florida Sta	Professional architect licensed under Section 481.213, Florida Statutes.			
Any other individual or entity recognized by the insurer as posses verification form pursuant to Section 627.711(2), Florida Statutes		ns to properly complete a uniform mitigation		
Individuals other than licensed contractors licensed under Sunder Section 471.015, Florida Statues, must inspect the structure sees under s.471.015 or s.489.111 may authorize a direct experience to conduct a mitigation verification inspection.	actures personally and no	t through employees or other persons.		
I, <u>John Felten</u> am a qualified inspector and I contractors and professional engineers only) I had my employ and I agree to be responsible for his/her work.				
Qualified Inspector Signature: Date	e: <u>9/7/2023</u>			
An individual or entity who knowingly or through gross negis subject to investigation by the Florida Division of Insuran appropriate licensing agency or to criminal prosecution. (Secertifies this form shall be directly liable for the misconduct performed the inspection.	ce Fraud and may be sub ction 627.711(4)-(7), Flori	ject to administrative action by the da Statutes) The Qualified Inspector who		
Homeowner to complete: I certify that the named Qualifie residence identified on this form and that proof of identification				
Signature:	Date:			
An individual or entity who knowingly provides or utters a false or fraudulent mitigation verification form with the intent to obtain or receive a discount on an insurance premium to which the individual or entity is not entitled commits a misdemeanor of the first degree. (Section 627.711(7), Florida Statutes)				

The definitions on this form are for inspection purposes only and cannot be used to certify any product or construction feature as offering protection from hurricanes.

Inspectors Initials Property Address 1863 Bough Ave, Units A-D, Clearwater

*This verification form is valid for up to five (5) years provided no material changes have been made to the structure or inaccuracies found on the form.

OIR-B1-1802 (Rev. 01/12) Adopted by Rule 69O-170.0155